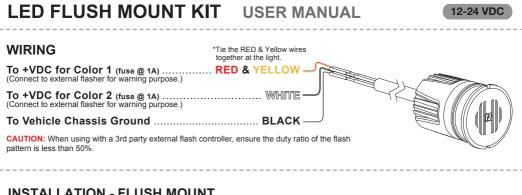


2645 Federal Signal Drive University Park, IL 60484-3167 25500695A Rev. A0 0121

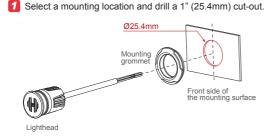
1-800-264-3578 Customer Support: Service Department: 1-800-433-9132 www.fedsig.com: 1-708-534-3400

AWARNING

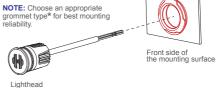
To properly install this light, you must have a good understanding of automotive procedures and systems, along with proficiency in the installation and use of safety warning equipment. Before installing this light, refer to the unabridged instructions for it (doc. no. 25500119), which are available online at www.fedsig.com. Print the online document and provide copies to the end users of this light and to the personnel who will service this light.



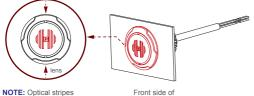
INSTALLATION - FLUSH MOUNT



2 From the front, install the appropriate MOUNTING GROMMET onto the cut-out, and insert the LIGHTHEAD.



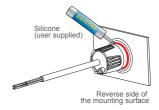
Ensure that the optical stripes are aligned vertically.



must align vertically to meet regulation.

the mounting surface

Where necessary, apply silicone around the reverse side to prevent from rotating.



* (2) mounting grommets are included for various material thicknesses. Standard Grommet : Surface thickness @0.8~2.0mm Thick Grommet : Surface thickness @2.7~3.9mm