Document Number XM-LGT1PMEXFS-RSW

# LIGHTING PRODUCTS



### FEDERAL SIGNAL CORPORATION

2645 Federal Signal Dr., University Park, IL 60484-3167 TEL 800.433.9132 FAX 800.343.9706 www.fedsig.com

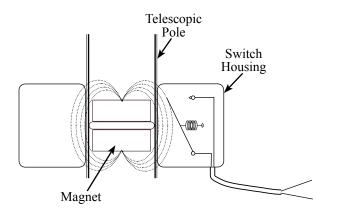
# RAISED POLE WARNING SWITCH AND INDICATOR

#### **OVERVIEW**

The raised pole warning switch is a normally closed magnetic switch mounted on the outer pole. A magnet, mounted on the inside of the inner pole, keeps the switch contact open when the pole is in the down position (see Diagram 1).

When the light is raised the magnet moves with the inner pole away from the switch and the contact closes (see Diagram 2).

This completes the electrical circuit to turn on the raised pole warning indicator (see Wiring).



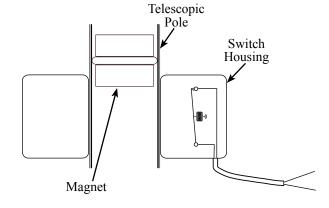
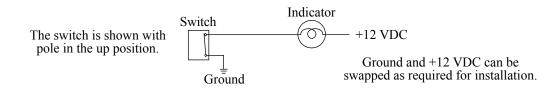


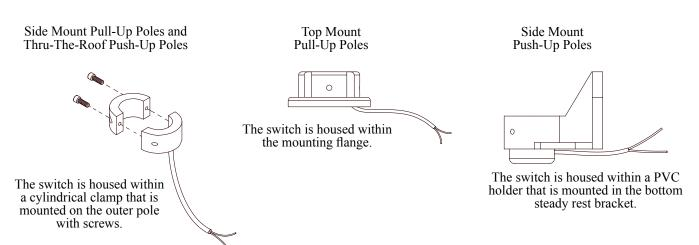
Diagram 1. Pole Down; Magnet Holds Switch Open

Diagram 2. Pole Moves Up with Magnet; Switch Closes

# Wiring



#### **Three Types of Switch Housings**



## **DESCRIPTION**

# **Specifications**

Indicator Switch

1891 Contact Single Pole Single Throw (SPST) Type

Voltage Normally Closed (NC) Current 0.25 AMPS 0.25 AMPS Current

3 WATTS Power


**CAUTION:** If the switch is to be used with a higher current application a relay must be provided to avoid switch failure.

# **Switch Housing Locations**

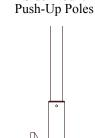
Position

If the switch housing is removed during installation, care should be taken to remount the switch in the correct position. Raise and lower the pole and ensure that the switch opens and closes correctly.





Thru-The-Roof

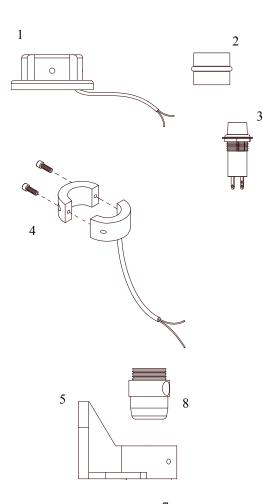


Side Mount

+ 14 VDC



# **PARTS LIST**



| Index | Description   |
|-------|---|
| -     | Kit, Raised Pole Warning, Top Mount Pull-Up Poles                               |
| 1     | . Switch Assembly, Top Flange, Magnetic, NC                                     |
| 2     | . Magnet, Inner Pole  |
| 3     | . Indicator Assembly  |
| -     | Kit, Raised Pole Warning, Thru-the-Roof Push-Up and<br>Side Mount Pull-Up Poles |
| 4     | . Switch Assembly, Donut, Magnetic, NC  |
| 2     | . Magnet, Inner Pole  |
| 3     | . Indicator Assembly  |
| -     | Kit, Raised Pole Warning, Side Mount Push-Up Poles                              |
| 5     | . Switch Assembly, Steady Rest,   |
| 6     | Switch Holder, PVC  |
| 7     | Switch, Magnetic, NC  |
| 8     | . Magnet, Pole End w/Strain Relief  |
| 3     | . Indicator Assembly  |